



SPECIAL NEEDS STROLLERS CATALOGUE

www.dejay.com.au





The MOUSE special needs stroller is designed for the smallest children who are unable to walk or sit in a correct position as a result of injuries, diseases or motor dysfunctions. The stroller is suitable for children at a height of 80-110 cm and a weight of 30 kg.

Thanks to the backrest tilt and recline feature as well as adjustable torso and head pads you may easily adjust MOUSE to the required position and ensure the user with optimal protection and stability.

The shock-absorbing suspension on all four, large, gel-filled wheels together with the tilt-foot facilitate travel on uneven terrain. Modern and stylish design is an additional advantage of this stroller.


INDICATIONS:

paralysis and paresis of lower limbs of various origins paralysis and paresis of the trunk weakening of postural muscles responsible for maintaining the correct body position cerebral palsy myelomeningocele muscular dystrophies

colour options.

UPHOLSTERY synthetic **FRAME** spray painted / glossy







TILT IN SPACE SEAT RECLINING BACKREST AND ANGLE TILT FOOTREST simple mechanism wide range of adjustments simple and quick adjustment 8°-23° 84°-173° 4 positions 16°-88° 4 positions 6 positions SEAT MINIMIZING KIT **STABILIZATION SYSTEM** LYING POSITION reducing insert adjustable pads wide range of backrest recline

The SEAT MINIMIZING KIT in MOUSE is a comfortable, one-peace insert that allows you to reduce both width and depth of the seat.

The head and torso support consists of two pairs of independent pads that are height, width and angle adjustable. Its wide range of adjustments and simplicity gives you a fast and effective adaptation to the user's individual needs.

ADJUSTABLE

With a fully adjustable seat and footrest you may quickly alter the stroller into a cozy bed perfect for a short rest or a nap.

REVERSIBLE SEAT arrange your travel easily



The design of the stroller allows you to easily rotate the seat opposite to the driving direction. Thanks to this feature you can keep an eye on your child all the time.

FOLDING LIGHTWEIGHT FRAME

ease of storage, transportation and dismantling



The construction of main elements allows you to dismantle Mouse into 3 separate units (frame, seat and wheels).

DRIVING SUPPORT comfort for the bumpiest journeys



The stroller is equipped with a shock-absorbing suspension on all four wheels and an adjustable rear suspension in the rear wheels, swivel front castor wheels with option to lock, central brake and a tilt-foot.



accessories.wide range of equipment



parameters.

TECHNICAL DATA OF A STROLLER READY TO DRIVE

- seat width 24* / 32 cm
- ៤ seat depth 22* / 26 cm
- backrest height 52 cm
- 🧑 footrest adjustable within 14,5 23 cm
- **b** total weight 17,2 23,2 kg
- 📐 total lenght 95 124 cm
- (b) total height 122 134 cm
- total width 60 cm

USER PARAMETERS



dimension after folding: frame L 84 x W 58 x H 25 cm / seat L 72 x W 42 x H 39 cm

* with seat minimizing kit





The MEWA special needs stroller is designed for children who are unable to walk or sit in a correct position as a result of injuries, diseases or motor dysfunctions. The stroller is suitable for children at a height of 90-125 cm and a weight of 40 kg.

Thanks to the backrest tilt and recline feature as well as adjustable torso and head pads you may easily adjust MEWA to the required position and ensure the user with optimal protection and stability.

The shock-absorbing suspension on all four, large, gel-filled wheels together with the tilt-foot facilitate travel on uneven terrain. Modern and stylish design is an additional advantage of this stroller.

INDICATIONS:

paralysis and paresis of lower limbs of various origins paralysis and paresis of the trunk weakening of postural muscles responsible for maintaining the correct body position cerebral palsy myelomeningocele muscular dystrophies

colour options.



UPHOLSTERY synthetic **FRAME** spray painted / glossy



UPHOLSTERY synthetic F

FRAME spray painted / glossy



UPHOLSTERY synthetic



FRAME spray painted / glossy



UPHOLSTERY synthetic



FRAME spray painted / glossy









TILT IN SPACE SEAT

simple mechanism

64°-180° 5.5°-21.5° 4 positions 8°-86° 4 positions 5 positions **STABILIZATION SYSTEM** LYING POSITION **SEAT MINIMIZING KIT** reducing inserts adjustable pads wide range of backrest recline

RECLINING BACKREST

wide range of adjustments



The SEAT MINIMIZING KIT in MEWA is a set of 4 comfortable, independent inserts that allows you to reduce both width and depth of the seat.



The head and torso support consists of two pairs of independent pads that are height, width and angle adjustable. Its wide range of adjustments and simplicity gives you a fast and effective adaptation to the user's individual needs.



ADJUSTABLE

AND ANGLE TILT FOOTREST

simple and quick adjustment

With a fully adjustable seat and footrest you may quickly alter the stroller into a cozy bed perfect for a short rest or a nap.

REVERSIBLE SEAT arrange your travel easily



ease of storage, transportation and dismantling

DRIVING SUPPORT comfort for the bumpiest journeys



The design of the stroller allows you to easily rotate the seat opposite to the driving direction. Thanks to this feature you can keep an eye on your child all the time.



The construction of main elements allows you to dismantle MEWA into 3 separate units (frame, seat and wheels).



The stroller is equipped with a shock-absorbing suspension on all four wheels and an adjustable rear suspension in the rear wheels, swivel front castor wheels with option to lock, central brake and a tilt-foot.



accessories.wide range of equipment



parameters.

TECHNICAL DATA OF A STROLLER READY TO DRIVE

- 👤 seat width 25* / 32 cm
- 🔄 seat depth 24* / 28 cm
- 🔔 backrest height 62 cm
- 🔊 footrest adjustable within 17 32 cm
- total weight 20 28 kg
- total lenght 94 126 cm
- 👞 total height 124 129 cm
- total width 65 cm

USER PARAMETERS



dimension after folding: frame L 84 x W 64 x H 26 cm / seat L 88 x W 43 x H 42 cm

* with seat minimizing kit





The GRIZZLY special needs stroller is designed for the children who are unable to walk or sit in a correct position as a result of injuries, diseases or motor dysfunctions. The stroller is suitable for children at a height of 85-140 cm and a weight of 45 kg.

Grizzly is equipped with the "I GROW WITH YOU" system that allows for a smooth extension of the backrest height and seat depth as your child grows. Moreover Grizzly offers you a comprehensive stabilization system consisting of adjustable pads at the level of the head, hips and chest – together with a fully adjustable footrest, tilt in space seat and reclining backrest we bring you a stroller that is tailored to fit your child's needs in 100% and will serve for years.

Grizzly is crash tested and it ensures safety while transporting children in specially adapted vehicles.

INDICATIONS:

paralysis and paresis of lower limbs of various origins paralysis and paresis of the trunk weakening of postural muscles responsible for maintaining the correct body position cerebral palsy myelomeningocele muscular dystrophies

colour options.



UPHOLSTERY synthetic **FRAME** spray painted / glossy



ES7

FRAME spray painted / glossy





UPHOLSTERY













TILT IN SPACE SEAT simple mechanism



0°-30°	4 positions

RECLINING BACKREST wide range of adjustments



ADJUSTABLE AND ANGLE TILT FOOTREST simple and quick adjustment



0°- 81°	6 positions
---------	-------------

55°- 180° 5 positions

I GROW WITH YOU

extensive adjustment options

STABILIZATION SYSTEM

safety and stability

LYING POSITION wide range of backrest recline



"I GROW WITH YOU" system allows to extend: - the seat depth up to 37 cm - backrest height up to 70 cm (no tools required) Designed to adapt and evolve!



A complete support system consisting of a four independent pairs of pads (head, torso, hips and lateral) guarantees maximum of adjustment possibilities as well as highest comfort and safety during travel.



With a fully adjustable seat and footrest you may quickly alter the stroller into a cozy bed perfect for a short rest or a nap.

REVERSIBLE SEAT arrange your travel easily



The design of the stroller allows you to easily rotate the seat opposite to the driving direction. Thanks to this feature you can keep an eye on your child all the time.

FOLDING LIGHTWEIGHT FRAME

ease of storage, transportation and dismantling



The construction of main elements allows you to dismantle GRIZZLY into 3 separate units (frame, seat and wheels).

DRIVING SUPPORT comfort for the bumpiest journeys



The stroller is equipped with a shock-absorbing suspension on all four wheels and an adjustable rear suspension in the rear wheels, swivel front castor wheels with option to lock, central brake and a tilt-foot.



accessories. wide range of equipment



parameters.

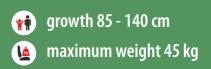
TECHNICAL DATA OF A STROLLER READY TO DRIVE

- seat width 18*- 40 cm (U)
- seat depth 25 37 cm
- backrest height 57 70 cm ļ
- footrest adjustable within 23 40,5 cm 6
- total weight 20 28 kg kg ይ <u>က</u>ြင်္န

total lenght 97 - 115 cm total height 108 - 123 cm

total width 65 cm

USER PARAMETERS



dimension after folding: frame L 80 x W 64 x H 35 cm / seat L 72 x W 43 x H 47 cm

* with adjustable pads





The Yeti special needs stroller is designed for larger/older children who are unable to walk or sit in a correct position as a result of injuries, diseases or motor dysfunctions. The stroller is suitable for users at a height of 130-175 cm and a weight of 80 kg.

Its heavy-duty construction is equipped with the "I GROW WITH YOU" system (smooth extension of the backrest height and the seat depth as your child grows) and adjustable tension system which allows to adjust the proper upholstery tension both on the seat and the backrest guarantees you a support for many years.

Moreover, Yeti's solid suspension along with a fast folding mechanism, tilted seat, reclining backrest and a wide range of accessories significantly simplify the everyday use irrespective of the weather conditions and time of the year. Modern and practical design is his additional asset.

INDICATIONS:

paralysis and paresis of lower limbs of various origins paralysis and paresis of the trunk weakening of postural muscles responsible for maintaining the correct body position cerebral palsy myelomeningocele muscular dystrophies

colour options.

UPHOLSTERY synthetic **FRAME** spray painted / matt







simple mechanism

TILT IN SPACE SEAT

9,5°-29° 5 positions

RECLINING BACKREST

wide range of adjustments

ADJUSTABLE AND ANGLE TILT FOOTREST simple and quick adjustment



80°-180° 6 positions



reducer cushions



Reducer cushions set consisting of 4 independent velcro pads offers an additional adaptation of the seat interior through simple attaching of the pads at desired position. Easy adjustment of seat width and depth at your fingertips.



"I GROW WITH YOU" system allows to extend: - the seat depth up to 45 cm - backrest height up to 85 cm (tools required) Designed to adapt and evolve!

LYING POSITION wide range of backrest recline



With a fully adjustable seat and footrest you may quickly alter the stroller into a cozy bed perfect for a short rest or a nap.

I GROW WITH YOU

extensive adjustment options

WINDSTOPPER multifunctional upholstery



YETI is equipped with a multifunction windstopper that not only comes in handy during windy conditions but also protects against unnecessary arm movement and limits visual stimulation.

FOLDING LIGHTWEIGHT FRAME


ease of storage and transportation



The one-piece construction of YETI stroller allows for a quick and easy folding which facilitates daily use, storage and transport.

DRIVING SUPPORT

comfort for the bumpiest journeys



The stroller is equipped with adjustable rear suspension in the rear wheels, swivel front castor wheels with option to lock, central brake and a tilt-foot.



accessories.wide range of equipment





parameters.

TECHNICAL DATA OF A STROLLER READY TO DRIVE

- seat width 28* / 43 cm
- 🔄 seat depth 31 45 cm
- 🔔 backrest height 65 85 cm
- 🔈 footrest adjustable within 28,5 43,5 cm 👔
- total weight 24 28,6 kg total lenght 114,5 - 146 cm
- total height 117 138 cm
 - total width 66 cm

USER PARAMETERS







Dejay Medical

W: www.dejay.com.au

E: therapy@dejay.com.au

P: (02) 9838 8869

www.dejay.com.au